Model NSR66-BM Belt Misalignment Switch

Description

NSR66-BM Belt Misalignment Switches are designed to alarm and/or shut down a conveyor system in the event of belt drift and misalignment. They are mounted on both sides of the conveyor belt, with roller arm of the switch positioned 3 cm away from the belt. As the belt starts drifting into either side, it will first contact with the switch arm. Arm will roll without distrupting the belt. If belt continues to drift further the switch arm will rotate and actuate microswitches at specified angles.

The product is suitable for reliable long term usage in most industrial applications due to its heavy-duty design. Anti-static powder coated aluminium cast enclosure is resistant to corrosion and oxidation. Shaft mechanisms are made of stainless steel and all internal parts are metal cast. NSR66-BM series products do not require any maintenance.

Standard product's contact structure is 2NO+2NC. The switch arm will actuate the alarm switch at 15° angle. Corrective action can be taken before further misalignment. If the belt drifts further and the switch arm rotates until 25°, the second microswitch will be actuated and the system will stop. Can be customized with both switches working at the same angle.

All models designed according to relevant UL and CE standards.

Technical Specifications

- Enclosure: Aluminium Casting
- Rating: 125/250 VAC 15 A | 30 VDC 6 A, 14 VDC 15 A
- Output: 2x SPDT (alarm and stop), optional 4x SPDT
- Cable Entry: 2x 3/4" NPT, optional M20
- Temperature Rating: -45°C to +80°C
- Contact Angles: 15° and 25°
- Protection Class: NEMA 4X, IP66
- Enclosure Color: Yellow (RAL 1012)
- Weight: 4.3 kg
- Mounting Orientation: Can be mounted horizontally or vertically.
- Impact Rating: IK09 (EN 62262)
- Warranty Period: 24 Months

Options	Safety Standards	
■ ATEX Zone 21 / Zone 22	Electrical Safety	UL 508
■ Latching, Reset by Lever		EN 60947
■ Bus Security Interface 🚜 💆 💮 💮	Mechanical Safety	EN 60204
 Custom Contact Angles 	Outdoor Safety	EN 60529
 Mounting Bracket 	Impact Resistance	EN 62262
Custom Arm Dimensions	Certificates	
	© (E531401) (€	[H[Ex (optional)



Spare Parts	
Model	Features
Z-15GW22-B	1NO+1NC Switch
KB-R-01	M25x1,5 Cable Gland
122.R1.1241	Blind Plug

Mounting Bracket (Can be made in custom dimensions)

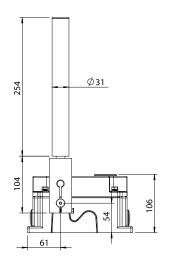
166.G1.1110 Enclosure

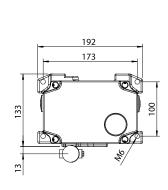
166.KL1.1626 Roller Arm

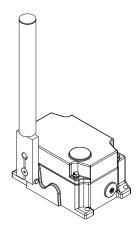
166.RM1.1618 Reset Lever

Please refer to the manual for instructions. See our KBT Accessories catalog for installation equipment.

Technical Drawing







Dimensions are in mm.

www.kbtelektrik.com